


FIX Z PRO

PRODUCT SHEET




THE AFFORDABLE ADDITIONAL GIRDER

For metal roofs with a slope of less than 10°, installing modules parallel to the roof may not be ideal for maximum yield and optimal self-cleaning. Conventional support by struts is also often impossible or uneconomical because of the higher loads.

In such cases, flat elevation angles – such as can be achieved with FixZ Pro – offer a universal, extremely flexible and cost-effective solution with ideal load transfer into the roof covering.







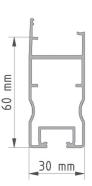
FIX Z PRO

TECHNICAL DETAILS

Field of application	Sheet metal roofs (trapezoidal, corrugated, Kliplok)
Material	Profile: Aluminum
Planning aid	Configuration and static dimensioning via the Schletter Configurator
Statics	Spanning tables available to suit AUST/NZ standard
	 Top: FixGrid Pro single-click connection Bottom: M10 screw channel
Warranty	25 years in accordance with our warranty terms
Supplementary documents	Assembly instructions for FixZ Pro Component overview - Profile

ITEM OVERVIEW

120034-04400	4400 mm
120034-93600	3600 mm - black anodized



SUPPLEMENTARY ITEMS (to be ordered separately)

129200-000	Pro internal connector
165005-003	Pro heightening element
165005-004	Pro module support
165005-013	Pro heightening element - black anodized
165005-014	Pro module support - black anodized